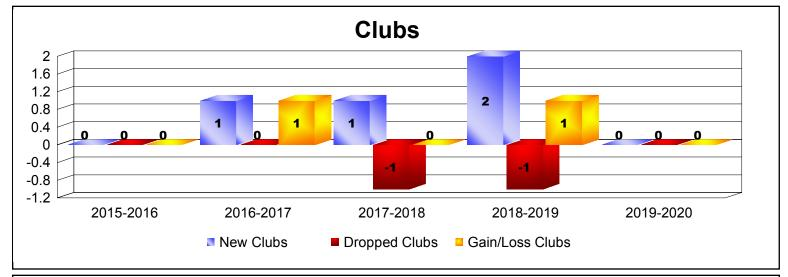
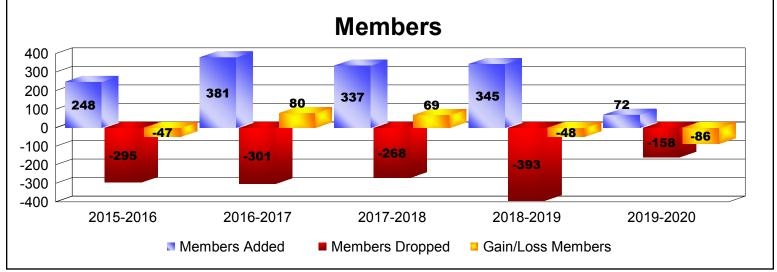
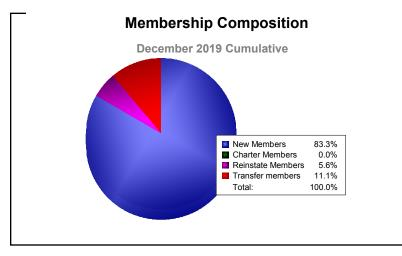
District 108 A

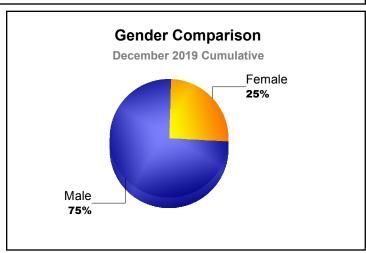
As of December 2019 Cumulative

Year	New Clubs	Dropped Clubs	Gain/ Loss Clubs	New Members	Charter Members	Reinstate Members	Transfer Members	Total Member Added	Total Members Dropped	Gain/ Loss Members
2015-2016	0	0	0	229	0	4	15	248	-295	-47
2016-2017	1	0	1	331	36	2	12	381	-301	80
2017-2018	1	-1	0	284	42	7	4	337	-268	69
2018-2019	2	-1	1	231	66	24	24	345	-393	-48
2019-2020	0	0	0	60	0	4	8	72	-158	-86
Average	1	0	0	227	29	8	13	277	-283	-6









MBR0065 Page 1 of 1 1/6/2020 4:32:32AM